

VASAVI COLLEGE OF ENGINEERING (Autonomous) Ibrahimbagh, Hyderabad -500 031

Report on Students Satisfaction Survey (SSS) for the A.Y. 2022-23

Vasavi College of Engineering (VCE) is the institute which got embedded with the inherent closed loop system by which it corrects itself through the feedback/surveys on continuous basis. The Students Satisfaction Survey (SSS) is one of such surveys. This survey includes the questionnaire recommended by NAAC. The organization of survey, guidelines, questionnaire and the results is presented as follows.

Student Satisfaction Survey Key Indicator - 2.7.1 Under Criterion II of Teaching – Learning and Evaluation (Includes the questionnaire suggested by National Assessment and Accreditation Council (NAAC))

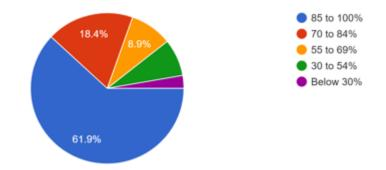
Instructions to fill out the questionnaire.

• All questions should be compulsorily attempted.

• Each question has five responses, choose the most appropriate one.

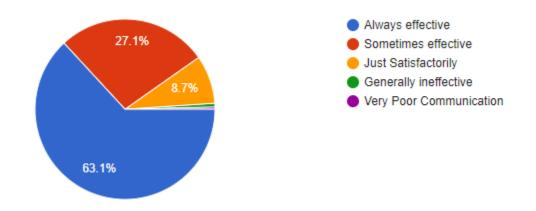
The responses given by the students for the questionnaire provided to the students are given below.

1. How much of the syllabus was covered in the class?

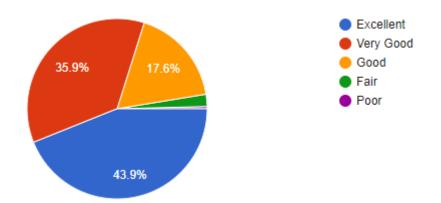


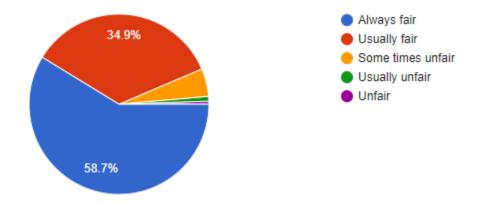
- 48.8%
 48.8%
 Satisfactorily
 Poorly
 Indifferently
 Won't teach at all
- 2. How well did the teachers prepare for the classes?

3. How well were the teachers able to communicate?



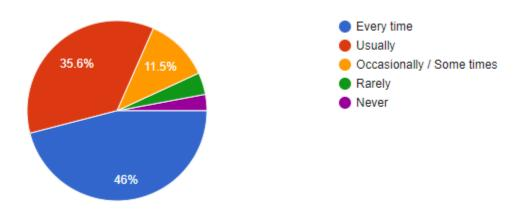
4. The teacher's approach to teaching can best be described as



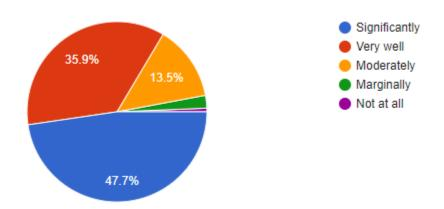


5. Fairness of the internal evaluation process by the teachers.

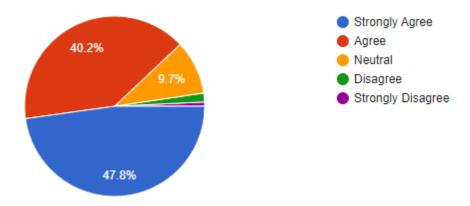
6. Was your performance in assignments discussed with you?



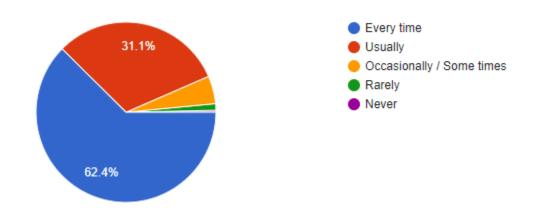
7. The teaching and mentoring process in your institution facilitates you in cognitive, social, and emotional growth.



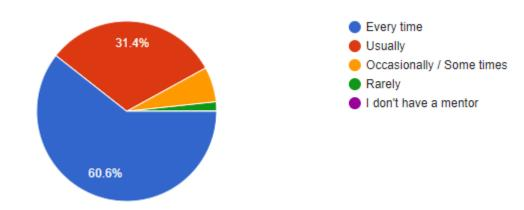
8. The institution provides multiple opportunities to learn and grow.



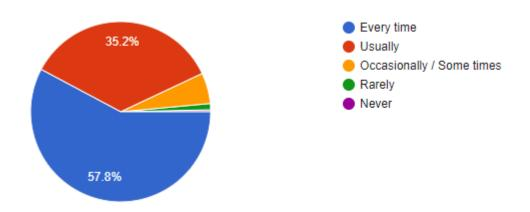
9. Teachers inform you about your expected competencies, course outcomes and programme outcomes.



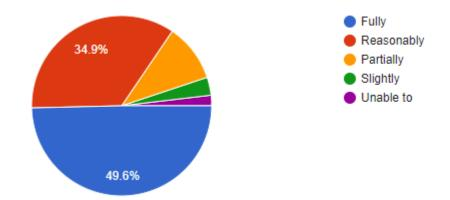
10. Your mentor does a necessary follow-up with an assigned task to you.



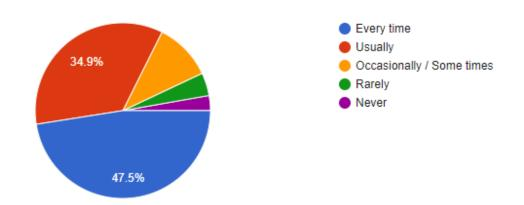
11. The teachers illustrate the concepts through examples and applications.



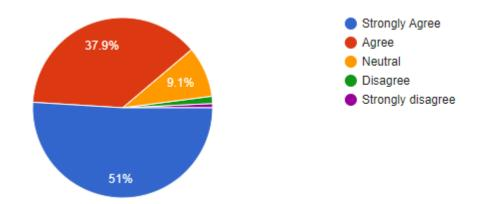
12. The teachers identify your strengths and encourage you with providing right level of challenges.



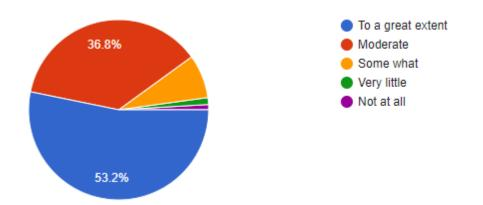
13. Teachers are able to identify your weaknesses and help you to overcome them.



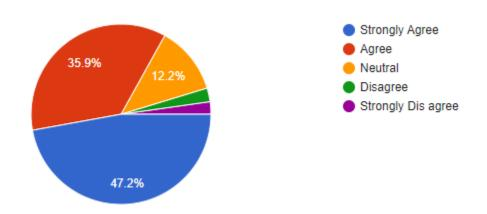
14. The institution makes an effort to engage students in the monitoring, review and continuous quality improvement of the teaching learning process.



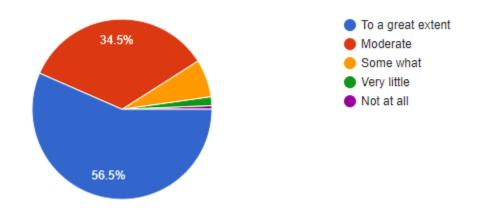
15. The institute/ teachers use student centric methods, such as experiential learning, participative learning and problem-solving methodologies for enhancing learning experiences.



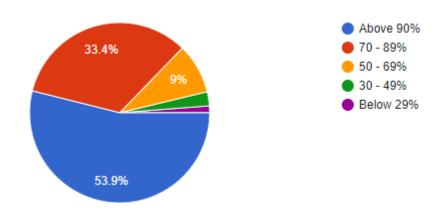
16. Teachers encourage you to participate in extracurricular activities



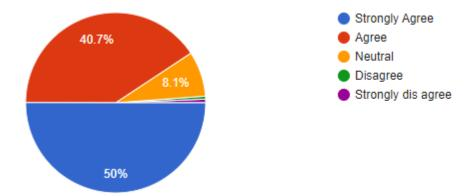
17. Efforts are made by the institute/ teachers to inculcate soft skills, life skills and employability skills to make you ready for the world of work.



18. What percentage of teachers use ICT tools such as LCD projector, Multimedia, etc. while teaching.



19. The overall quality of the teaching-learning process in your institute is very good.



Provide observation / suggestions to improve the overall teaching – learning experience in your institution. Technical internship and inter college participation.

- \rightarrow Effective study material.
- → More importance for libraries and sports.
- \rightarrow Syllabus reduction.
- \rightarrow More activities related to the subject.
- \rightarrow Easy learning.
- → Interbranch Projects can be implemented.
- → Application oriented teaching
- → Would be extremely useful if more MOOCS courses were endorsed by the institution.
- \rightarrow Would recommend updating the syllabus for a few courses according to current trends.
- \rightarrow Use more practical oriented methods, Supplement lectures with hands-on activities.

More than 80% of students expressed their satisfaction with the teachers' approach towards teaching. Regarding the explanation of the content, more than 93% students stated that the teachers mention the real time examples while teaching. Concerning fairness in evaluation, 96% of students expressed good satisfaction levels. According to the opinion of 94% of students, teachers communicate well in the classroom. The teaching and learning process in the institute with the implementation of modern and distinctive pedagogical methods, could gain satisfaction levels up to EXCELLENT and Good from more than 71% students. Another 27% of students expressed appreciation with a remark of fair. Regarding the efforts made by the teachers and institute to inculcate soft skills, life skills and employability skills, 94% of students expressed their utmost satisfaction.